## **Annex 5C.** Distribution of Country-Level Rates of Decline in Mortality Indicators, by Region

Supplemental material for: Osondu, O., J. Qi, Z.D. Olson, G. Yamey, R.A. Nugent and others. 2018. "Annual Rates of Decline in Child, Maternal, Tuberculosis, and Non-Communicable Diseases Mortality Across 109 Countries of Low- and Middle Income from 1999 to 2015." In *Disease Control Priorities* (third edition). Volume 9, *Disease Control Priorities: Improving Health and Reducing Poverty*, edited by D.T. Jamison, H. Gelband, S. Horton, P. Jha, R. Laxminarayan, C.N. Mock, and R. Nugent. Washington, DC: World Bank.

Figure 5C.1 Distribution of Country-Level Rates of Decline in Under-Give Mortality, by Period

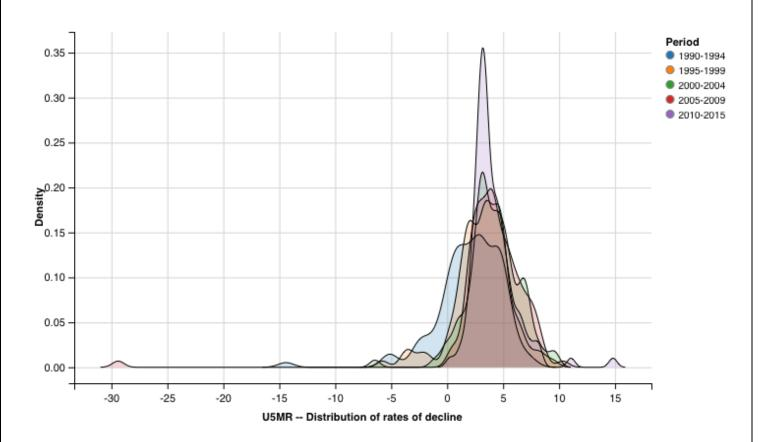


Figure 5C.2 Distribution of country-level rates of decline in maternal mortality ratio by period

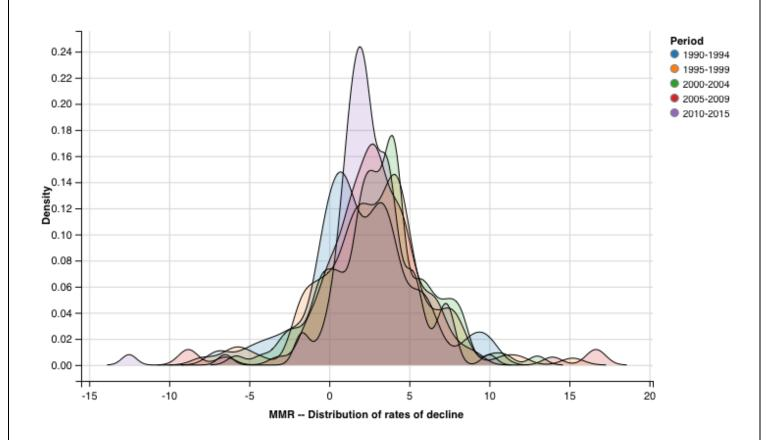


Figure 5C.3 Distribution of Country-Level Rates of Decline in Tuberculosis Mortality, by Period

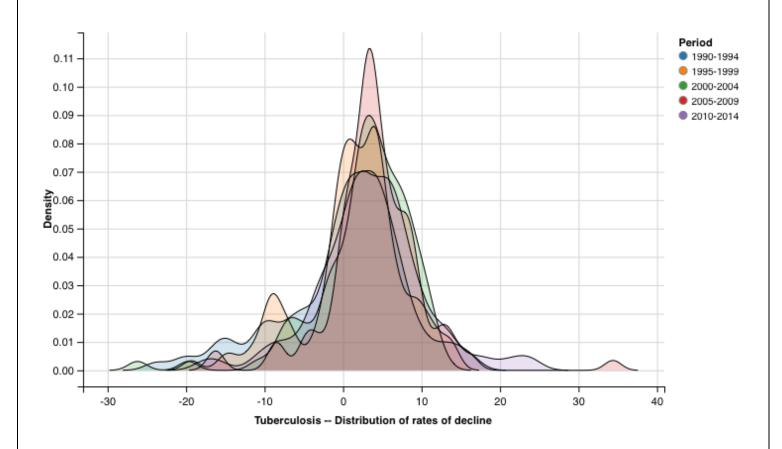


Figure 5C.4 Distribution of Country-Level Rates of Decline in NCDs Mortality, by Period (Low and Middle-Income Countries)

